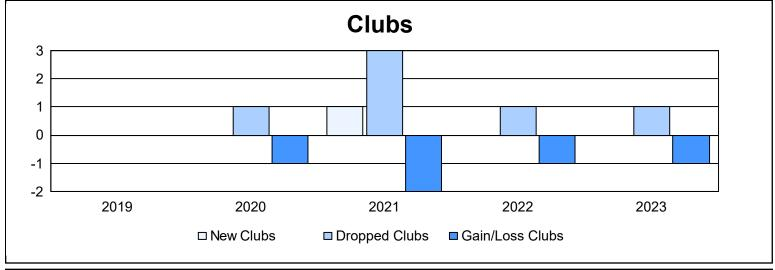
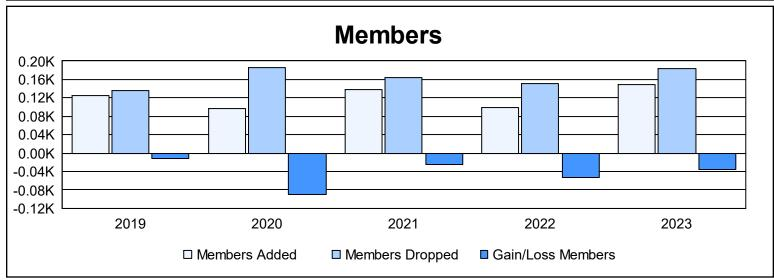
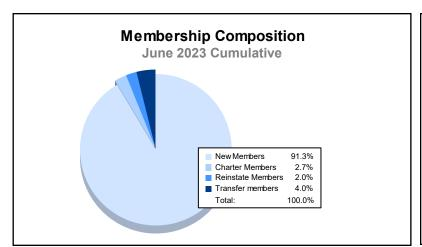
District A 15

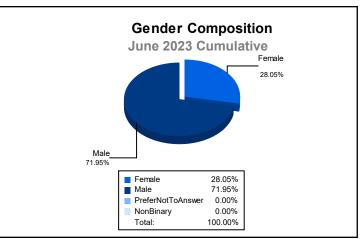
As of June 2023 Cumulative

Year	New Clubs	Dropped Clubs	Gain/ Loss Clubs	New Members	Charter Members	Reinstate Members	Transfer Members	Total Member Added	Total Members Dropped	Gain/ Loss Members
2018-2019	0	0	0	102	2	11	9	124	136	-12
2019-2020	0	1	-1	72	5	7	13	97	186	-89
2020-2021	1	3	-2	97	29	4	8	138	163	-25
2021-2022	0	1	-1	83	3	5	7	98	152	-54
2022-2023	0	1	-1	136	4	3	6	149	184	-35
Average	0	1	-1	98	9	6	9	121	164	-43









MBR0065 Page 2 of 2 9/8/2023 4:11:58PM